ARKANSAS


Long Range Intermodal Transportation Plan





LRITP Stakeholder Meetings

June 27-30, 2016





Agenda

- Overview of 2040 LRITP
- Highway Needs
- Non-Highway Needs
- Revenue Forecast
- Funding Gap
- Alternative Future Scenarios
- Performance Results
- MetroQuest Demonstration
- Next Steps
- Interactive Session

Long Range Intermodal Transportation Plan Goals



Safety and Security



Economic Competitiveness



Infrastructure Condition



Environmental Sustainability



Congestion Reduction, Mobility and System Reliability



Multimodal Transportation System





Estimated

Annual Need





Category		Multimodal Needs (millions \$)	(millions \$)
Bridge	Rehabilitation	\$2,804.52	\$112.18
	Reconstruction	\$150.38	\$6.02
	Replacement	\$1,978.10	\$79.12
	Total Bridge	\$4,933.00	\$197.32
Highway	Preservation	\$8,734.97	\$349.40
	Reconstruction	\$18,231.56	\$729.26
	Expansion	\$3,044.00	\$121.76
	I-49 and I-69 Corridors	\$5,644.00	\$225.76
	Four-Lane Grid System	\$5,886.00	\$235.44
	Total Highway	\$41,540.53	\$1,661.62
Interchanges		\$820.00	\$32.80
Transportation System Support	Safety	\$1,750.00	\$70.00
	Maintenance	\$4,540.49	\$181.62
	ITS	\$88.00	\$3.52
	Total System Support	\$6,378.49	\$255.14
	TOTAL	\$53,672.01	\$2,146.88



Non-Highway Needs (2016-2040)


Category		Estimated Multimodal Needs (millions \$)	Annual Need (million \$)
ublic Transportation	Rural Transit	\$4,236.61	\$169.46
	Urban Transit	\$726.95	\$29.08
	Other	\$723.42	\$28.94
	Total Public Transportation	\$5,686.98	\$227.48
Rail Facility		\$1,722.48	\$68.90
Ports and Waterways		\$743.46	\$29.74
Bicycle and Pedestrian		\$1,001.80	\$40.07
TOTAL \$9,154.72			\$366.19



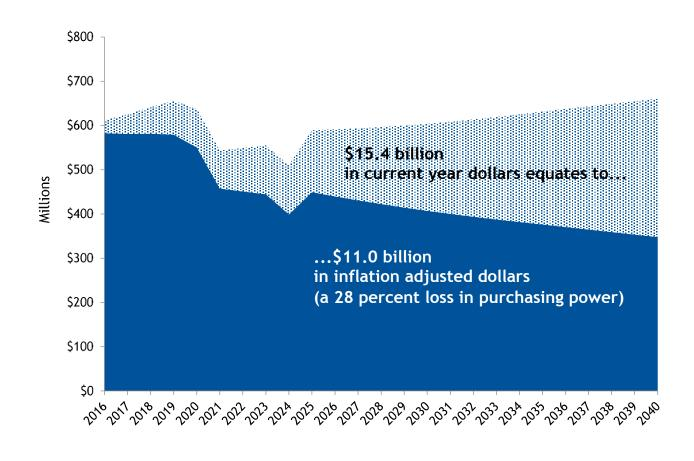
Baseline Revenue Forecast (2016-2040)

- The baseline revenue forecast assumes:
 - No changes to state or federal legislation which stipulate the amount of revenues AHTD receives.
 - No changes in tax rates, fee levels, or existing revenues.
 - No new revenue sources.
 - No proceeds from newly issued debt, general revenue appropriations from the State, or other special one-time funding.
 - 2.5 percent annual inflation factor
- 25-Year total revenue = \$15.4 billion (CY\$)
- 25-Year inflation adjusted revenue = \$11.0 billion (2014\$)

This forecast does not include the recent Arkansas Highway Improvement Plan of 2016 revenue



Baseline Revenue Forecast (2016-2040)

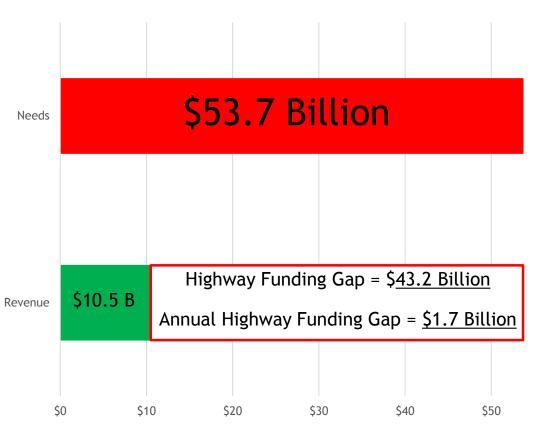








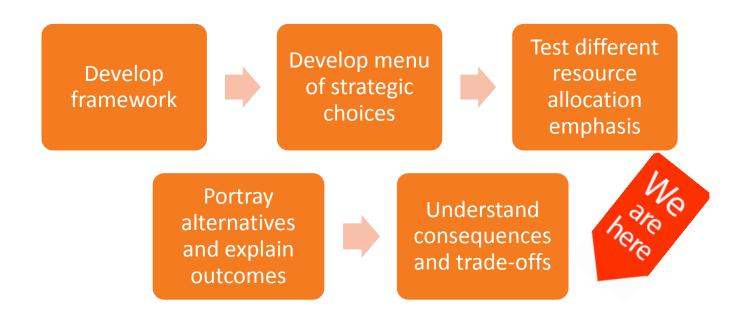
\$60





Alternative Future Scenarios

- Portray different scenarios to allocate resources
- Scenarios combine essential elements
 - Goals & objectives, needs, funding, and priorities





Keep it Smooth – Preserve the Investment

Focus

- Maintain and preserve the existing highway and bridge system
- Higher priority on highway and bridges on the National Highway System (NHS)







10



Think Locally – Trade Globally

Focus

- Enhance infrastructure investments that support industry retention and attraction
- Allocate funds to increase capacity and improve system conditions on key corridors to improve freight efficiency and connectivity







Connecting Communities – Forging Opportunities

Focus

- Increase capacity to improve economic competitiveness.
- Allocate funds to complete the Four-Lane Grid System.









Bigger Cities – More Mobility












- Emphasis on:
 - **Congested corridors**
 - Increasing transit operations
 - Preserving the existing urban system
 - Addressing gaps in the bicycle and pedestrian network

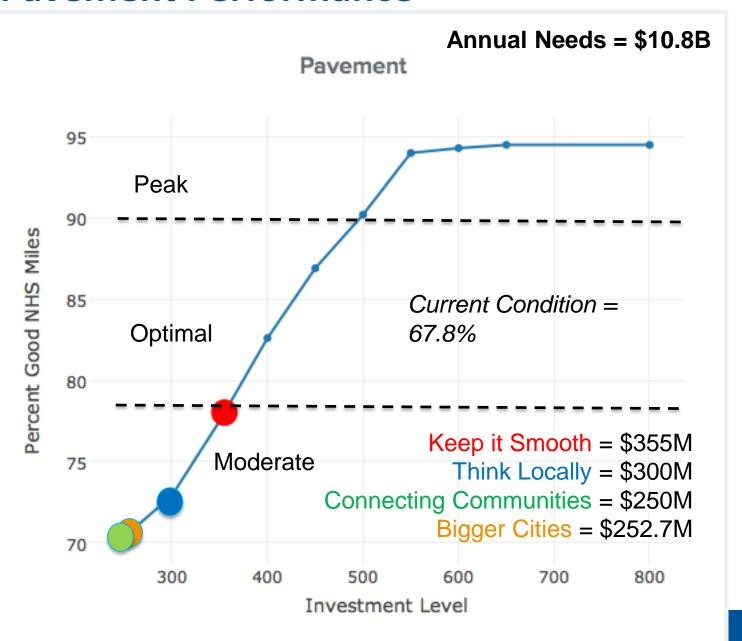






Pavement Performance









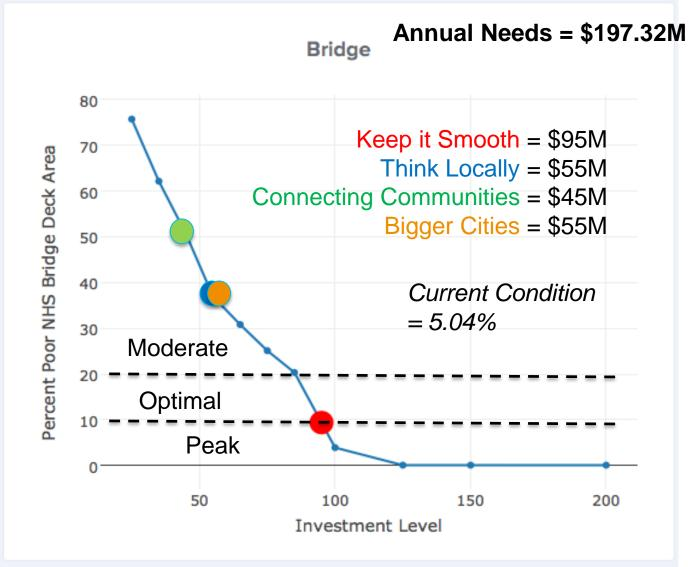








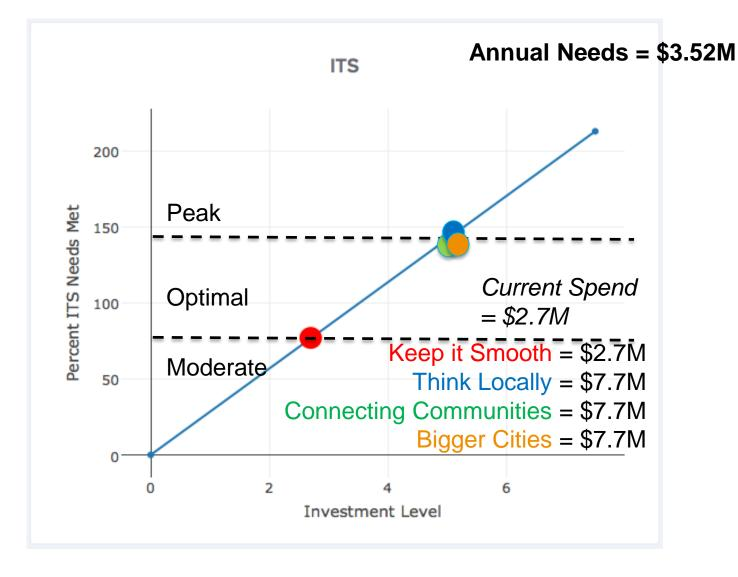
Bridge Performance





Smart Transportation (ITS) Performance









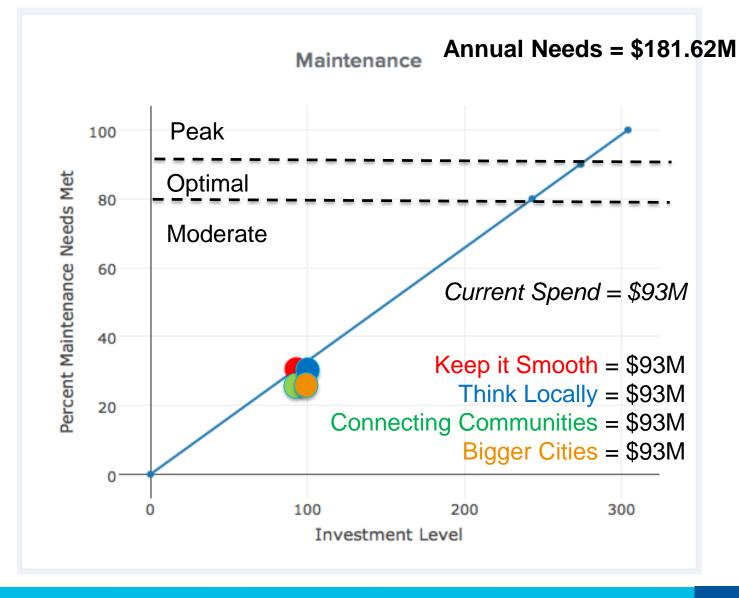
Maintenance Performance











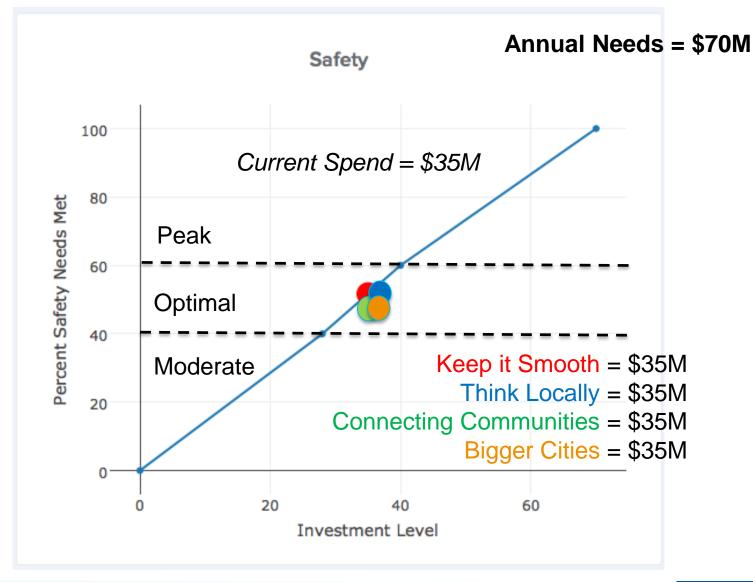


Safety Performance





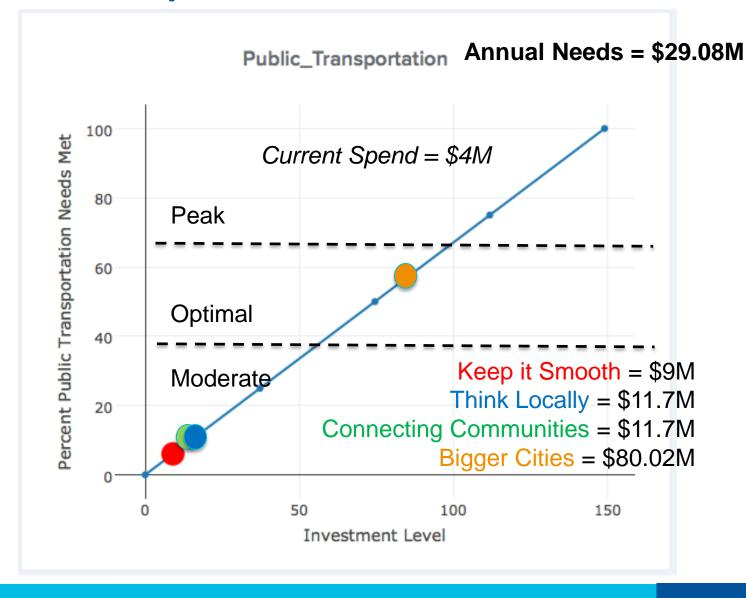






Public Transportation Performance

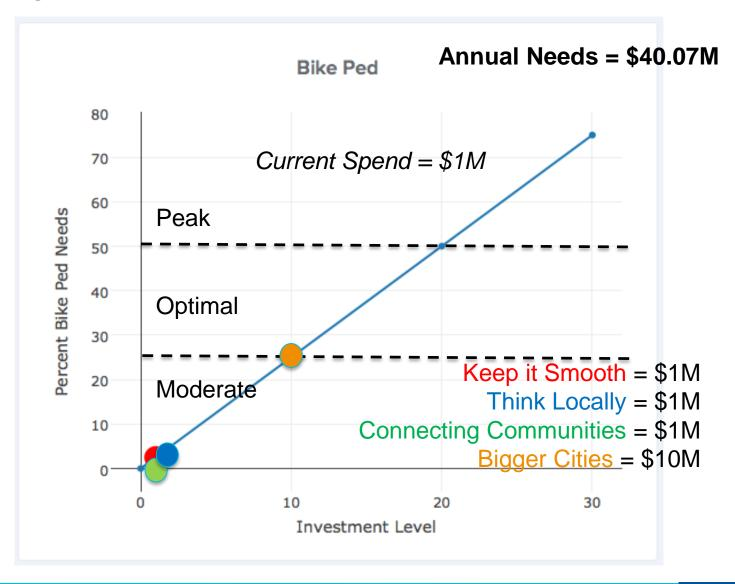






Bicycle & Pedestrian Performance

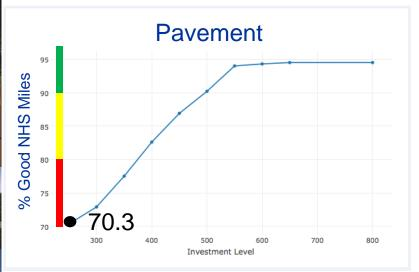




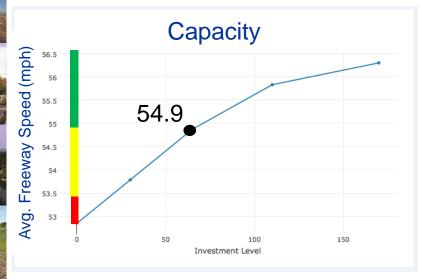
Budget = \$600.72M

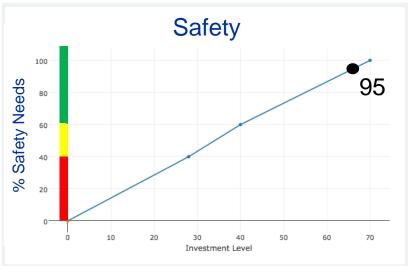


What if? Analysis











W

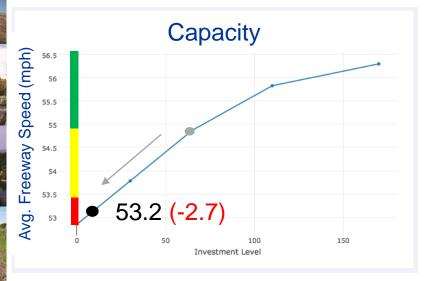
What if? Budget Reduction

Budget = \$600.72M -\$100.00M

\$500.72M









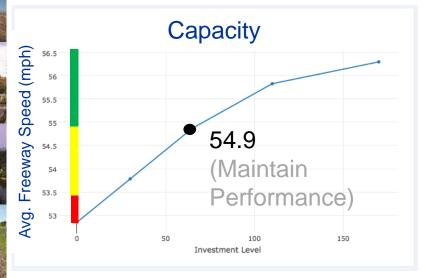


What if? Budget Increase

Budget = \$600.72M +\$100.00M \$700.72M





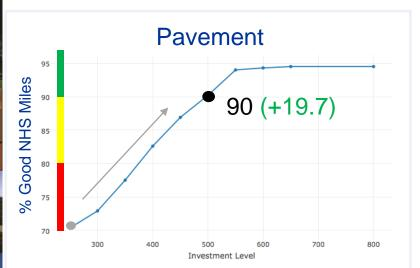




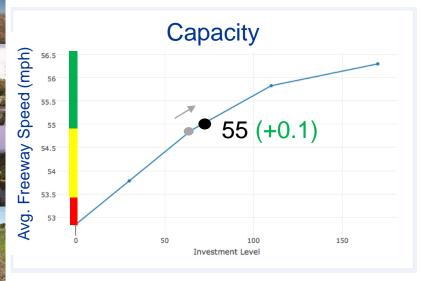


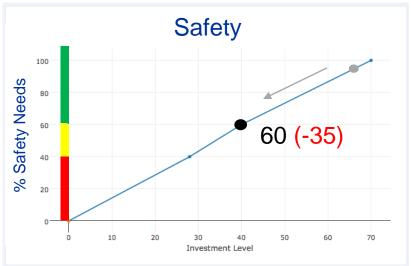
What if? Wanted Peak

Budget = \$600.72M +\$539.30M Min Required = \$1140.72M











MetroQuest Live Demonstration

www.wemovearkansas.com/metroquest.html



Takeaways

- Links resource allocation to system performance
- Informs leadership on critical decision points
- Helps establish realistic priorities under current funding
- Provides guidance on setting reasonable targets
- AHTD needs more funding to
 - Maintain infrastructure conditions
 - Improve economic competiveness
 - Connect communities
 - Invest in non-highway improvements
- Clarifies AHTD's difficulty in meeting statewide expectations of stakeholders and general public



Next Steps

- June-August
 - Use MetroQuest to engage statewide stakeholder input on priorities, alternative future scenarios, and funding levels
 - Complete draft LRITP
 - AHTD internal review
 - TPAG meeting #3
- September
 - Finalize LRITP
 - 30-day public comment period
- October-November
 - Website and video
 - Present to Commission to approve LRITP





Questions

Long Range Intermodal Transportation Plan



Project Website

http://www.wemovearkansas.com

Project Email

AR LRITP@ahtd.ar.gov

Project Facebook Page

https://www.facebook.com/ARLRITP2040/



LRITP Stakeholder Meetings

June 27-30, 2016

