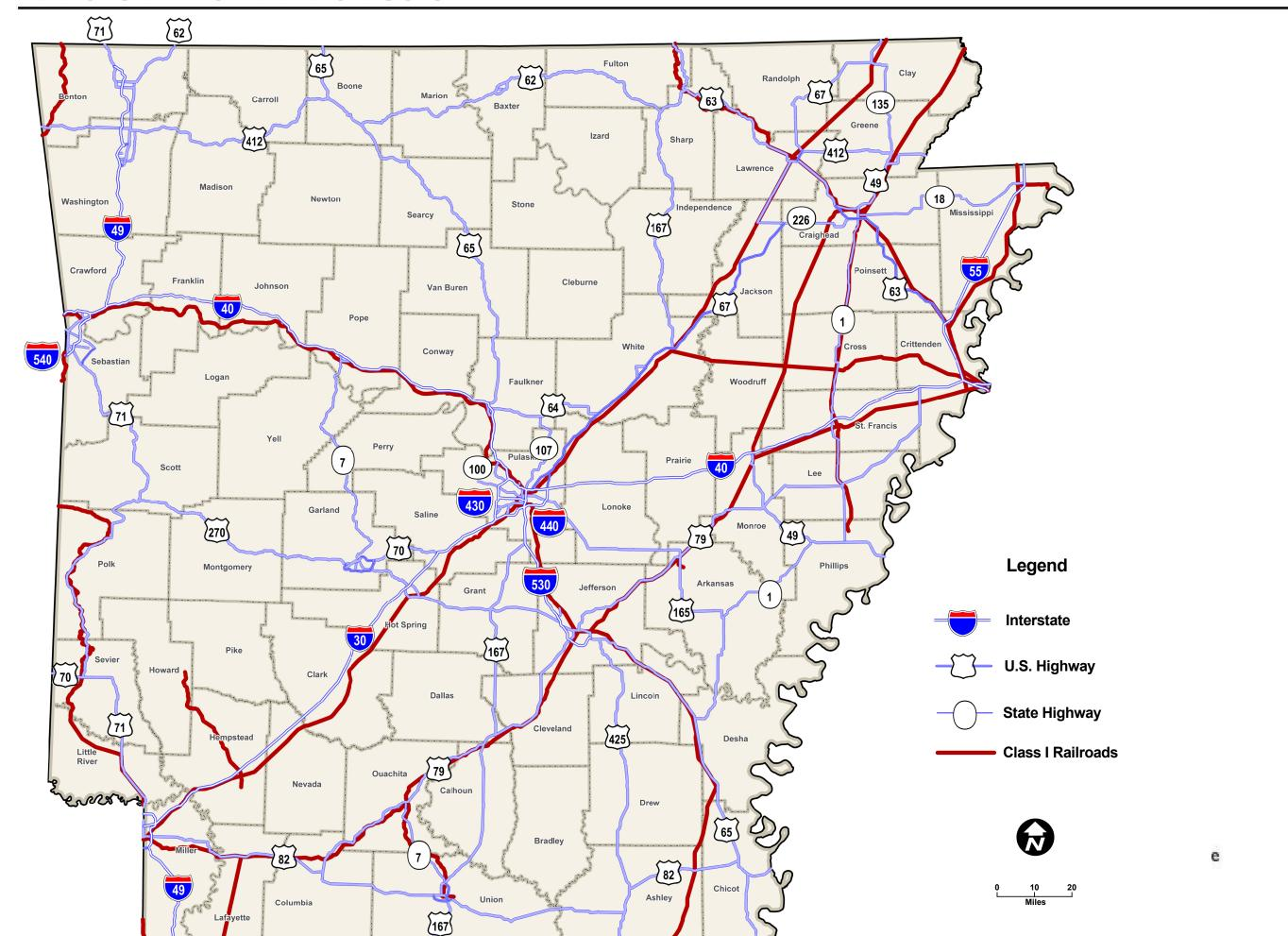


### TRANSPORTATION INFRASTRUCTURE



# **MAJOR AIRPORTS**

4

Bill and Hillary Clinton
National Airport-Little Rock
Northwest Arkansas Regional Airport
Fort Smith Regional Airport
Texarkana Regional Airport

### MAJOR WATER PORTS

3

Little Rock
Pine Bluff
Helena

### MILES OF STATE HIGHWAY

16,395

Roads with acceptable pavement ride quality based on International Roughness Index, 2012

Arkansas 80.1%

United States 81.3%

**BRIDGES** 

12,696

Bridges classified as functionally obsolete, 2012

Arkansas 16.0% United States 13.9%

Bridges classified as structurally

deficient, 2012

Arkansas 7.1% United States 11.0%

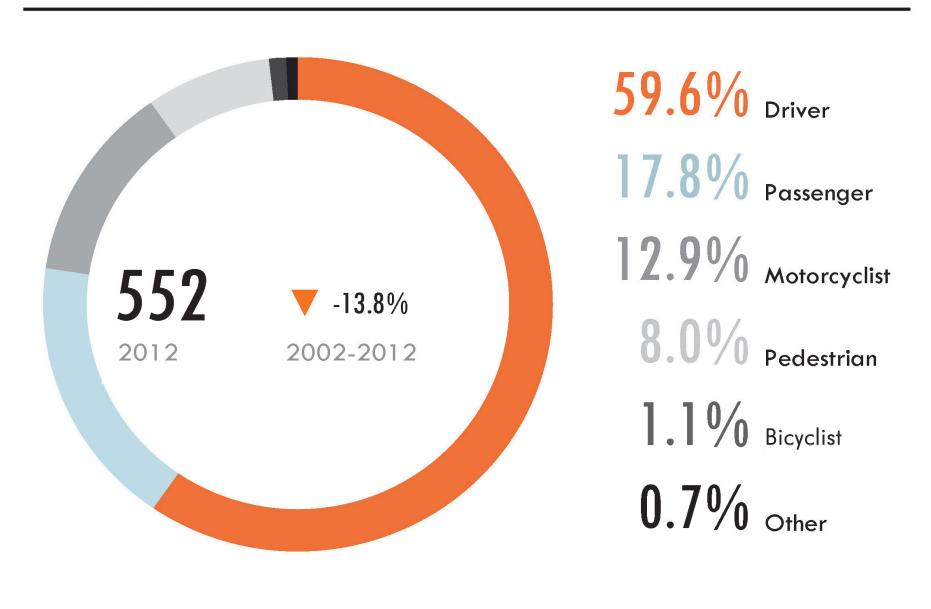
### MILES OF FREIGHT RAILROAD

2,662

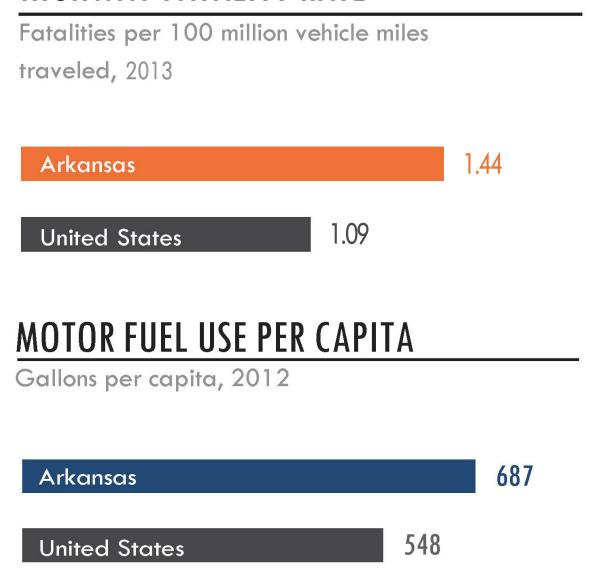
### **MILES OF WATERWAY**

1,860

### HIGHWAY FATALITIES



### HIGHWAY FATALITY RATE







### **POPULATION**

2.9m

2012

**▲** 9.0% 2002-2012

### **EMPLOYMENT**

978.5k

2012

**▲** 0.4%

2002-2012

# LICENSED DRIVERS

2.2m

2012

**▲** 11.9%

2002-2012

# **REGISTERED VEHICLES**

2.5m

2012

**▲** 32.4%

2002-2012

# TRANSIT RIDERSHIP

5.8m

**18.4**%

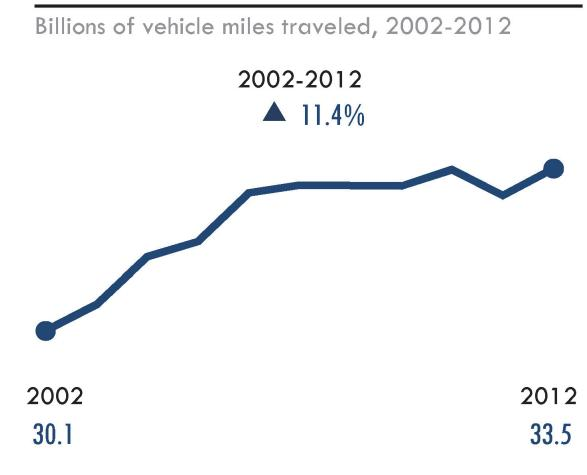
2012 2002-2012

# AIR CARRIER ENPLANEMENTS

1.7m

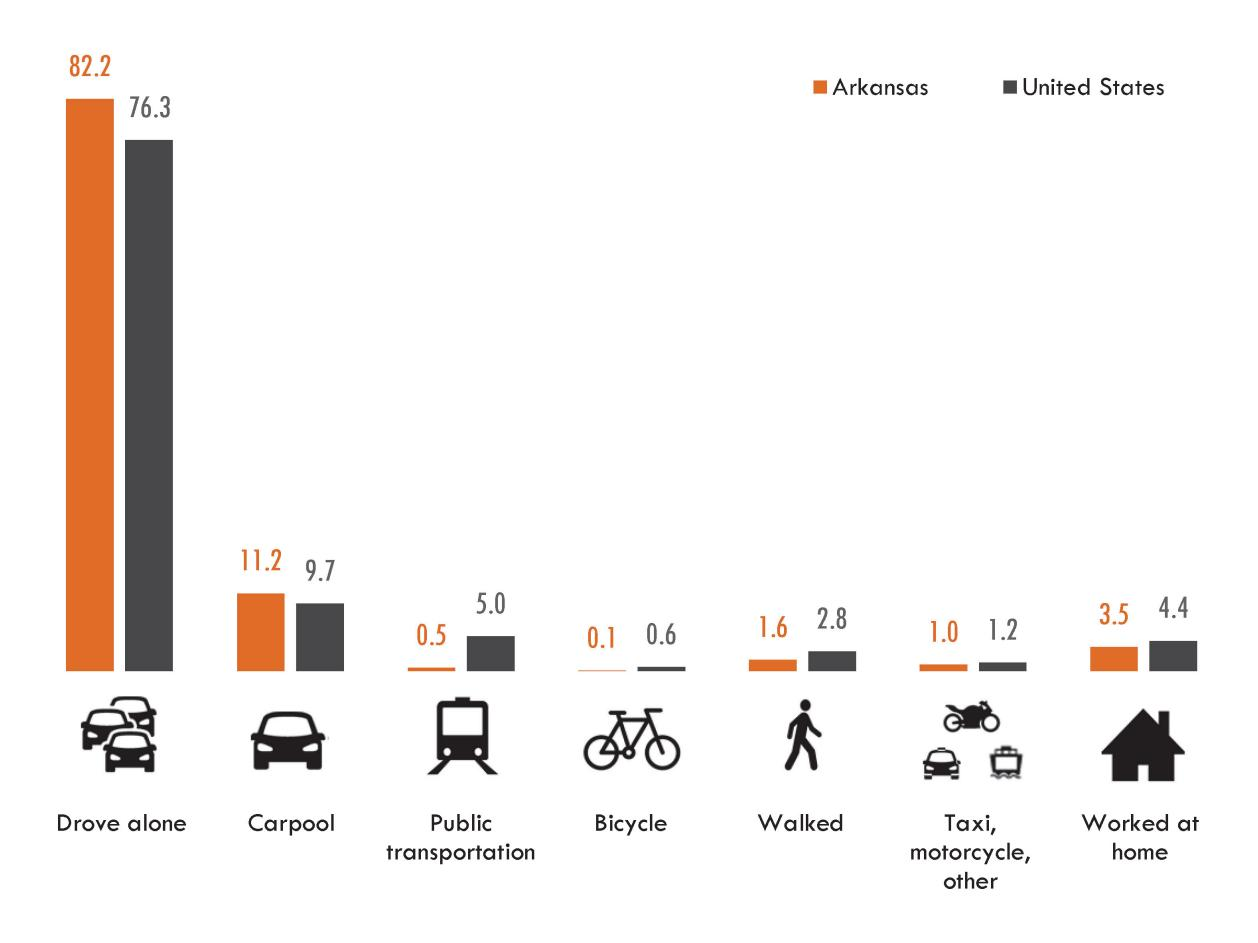
**▲** 8.6% 2003-2013

### HIGHWAY TRAVEL



#### HOW RESIDENTS GET TO WORK

Percentage of workers over age 16, 2012



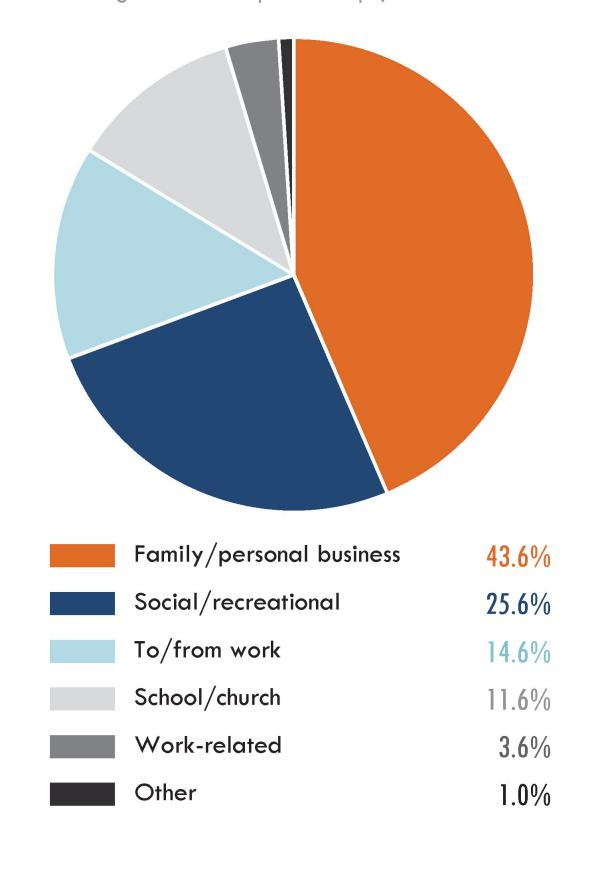
# **AVERAGE DAILY PERSON MILES**

Miles per person per day, 2009

Arkansas 37.8
United States 36.1

# PASSENGER TRAVEL BY TRIP PURPOSE

Percentage of annual person trips, 2009



# **AVERAGE DAILY PERSON TRIPS**

Trips per person per day, 2009

Arkansas 3.88
United States 3.79

# TRANSPORTATION INDUSTRY JOBS

49,281

**▼** -1.7%

2002-2012

Major categories include:

Truck transportation

2012

**30,944** ▼ -12.8%

Transportation support activities

**4,810 \( \)** 32.6%

Freight railroad

3,390

-8.8%

Transit and ground passenger transportation

1,167

**▲** 33.1%

Data on transportation industry jobs provided by the U.S. Census Bureau's County Business Patterns, an annual series that provides economic data by industry. Several categories make up the total number of transportation industry jobs shown above, a few representative examples are shown.

